BEI IDEACOD SAS Espace Européen de l'Entreprise 9, rue de Copenhague B.P. 70044 Schiltigheim F 67013 Strasbourg Cedex

Tél : +33 (0)3 88 20 80 80 Fax : +33 (0)3 88 20 87 87 Mail : info@bei-ideacod.com Web : www.bei-ideacod.com



CANOPEN ABSOLUTE MULTI-TURN ENCODER, MHM510-CANO RANGE

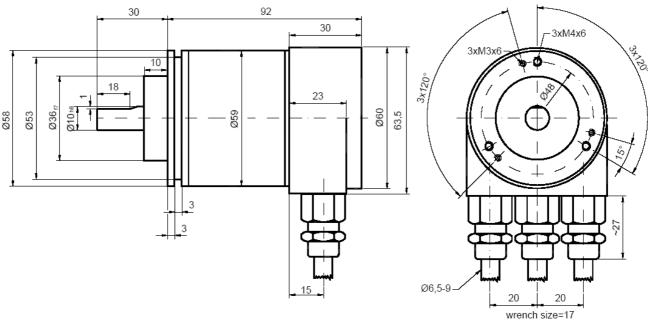
• MHM510-CANO, standard encoder Ø58mm with CANopen interface:

- Robust and compact design
- Solid shaft version Ø 10 mm (06 mm available upon request)
- Precision ball bearings with sealing flange
- High temperatures performances -40°C ... +85°C
- Code disc made of unbreakable and durable plastic
- Mechanical memorisation of the number of turns by gears
- Resolution: 13 bits = 8192 steps/turn (max 16 bits)
- Number of turns: 12 bits = 4096 turns (max 14 bits)
- Polarity inversion and short circuit protection
- Highly integrated circuit in SMD-technology



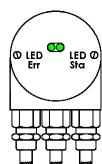


MHM510-CANO (connection cap included)



Status indication with two LED's in the connection cap

| Err - Green LED | Sta - Green LED | Meaning |
|-----------------|-----------------|--|
| off | off | No power supply |
| off | on | Encoder is ready, Boot Up message not sent (no further device on network, wrong baud rate) or encoder in prepared status |
| flashing | on | Boot Up message sent, device configuration is possible |
| on | on | Normal operation mode, Encoder in Operational Status |



MECHANICAL DATA

| | Cover : aluminum | | | |
|---------------------------------|---------------------------|--|--|--|
| Material Stainless steel option | Body : aluminum | | | |
| | Shaft: stainless steel | | | |
| Max. shaft loading | Axial: 40 N | | | |
| Max. shari lodding | Radial: 110 N | | | |
| Shaft Inertia | ≤ 30 g.cm² | | | |
| Torque | ≤3 N.cm | | | |
| RPM (continuous operation)) | 6 000 rpm | | | |
| Shock (EN 60068-2-27)) | ≤ 100 g (halfsinus, 6 ms) | | | |
| Shock (EN 60028-2-29) | ≤ 10 g (half-sinus, 16ms) | | | |

| Vibrations (EN 60068-2 | 2-6) | ≤ 10 g (10Hz 1 000Hz) | | |
|--|-------|---------------------------|--------------|--|
| Weight | | 600 g | | |
| Operating temperatu | re | - 40 + 85°C | | |
| Storage temperature | | - 40 + 85°C | | |
| Humidity | | 98 % without condensation | | |
| Drata ation along (FNI // | 25201 | IP 65: body | | |
| Protection class (EN 60 | J529) | IP 64: shaft | | |
| Lifetime in 10^8 revolutions with F_a / F_r (axial / radial) | | | | |
| 40 N / 60 N | 40 N | / 80 N | 40 N / 110 N | |
| 0.5 | | 10 | | |



BEI IDEACOD SAS Espace Européen de l'Entreprise 9, rue de Copenhague B.P. 70044 Schiltigheim F 67013 Strasbourg Cedex

Tél : +33 (0)3 88 20 80 80 Fax : +33 (0)3 88 20 87 87 Mail : info@bei-ideacod.com Web : www.bei-ideacod.com



CAN OPEN ABSOLUTE MULTI-TURN ENCODER, MHM510-CANO RANGE

 $C \in$

ELECTRICAL DATA

| Interface | ISO 11898 |
|---------------------|--------------------|
| Transmission rate | Max 1 MBauds |
| Device addressing | by rotary switches |
| Power supply | 10 - 30Vdc |
| Current consumption | max 100mA (24Vdc) |

| Power consumption | max 2,5W |
|---------------------|---------------------------|
| Step Frequency LSB | 800 kHz |
| Accuracy | + ½ LSB |
| EMC | EN 61000-6-4 EN 61000-6-2 |
| Electrical lifetime | > 10 ⁵ h |

TRANSMISSION MODES

| POLLED Mode | By a remote-transmission-request telegram the connected host calls for the current process value. The absolute rotary encoder reads the current position value, calculates eventually set-parameters and sends back the obtained process value by the same identifier |
|-------------|--|
| CYCLIC Mode | The absolute rotary encoder transmits cyclically - without being called by the host - the current process value. The cycle time can be programmed in milliseconds for values between 1 ms and 65536 ms |
| SYNC Mode | After receiving a sync telegram by the host, the absolute rotary encoder answers with the current process value. If more than one node number (encoder) shall answer after receiving a sync telegram, the answer telegrams of the nodes will be received by the host in order of their node numbers. The programming of an offset-time is not necessary. If a node should not answer after each sync telegram on the CAN network, the parameter sync counter can be programmed to skip a certain number of sync telegrams before answering again |

PROGRAMMABLE PARAMETERS

| Operating Parameters | This parameter determines the counting direction, in which the output code increases or decreases. As an important operating parameter the code sequence (complement) can be programmed |
|--------------------------------|---|
| Resolution per turn | Value between 1 and 8192 can be programmed |
| Total resolution ''Max range'' | This parameter is used to program the desired number of measuring units over the total measuring range. This value may not exceed the total resolution of the absolute rotary encoder. |
| Preset Value | The preset value is the desired position value, which should be reached at a certain physical position of the axis |
| Limit Switch, Min. and Max | Two position values can be programmed as limit switches. By reaching these values one bit of the 32 bit process value is set to high level |
| Cam | One free programmable cam can be set in the total measuring range |

INSTALLATION

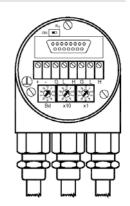
The rotary encoder is connected by two or three cables depending on whether the power supply is integrated into the bus cable or connected separately. If the power supply is integrated into the bus cable, one of the cable glands can be fitted

with a plug. The cable glands are suitable for cable diameters from 5.5 up to 9 mm

CONFIGURATION

The setting of the node number is achieved by 2 turn-switches in the connection cap. Possible addresses lie between 0 and 89 whereby every address can only be used once. Inside the encoder the defined address is increased by one. The connection cap can easily be opened for installation by removing the two cap screws

A termination resistor is integrated in the connection cap. The resistor must be switched on if the encoder is connected at the end or at the beginning of the bus



ORDERING REFERENCE (Contact the factory for special versions ex:electronics, special flanges, connections...)

| MHM5 | C2 | B1 | В | 12 | 13 | С | 10 | 0 | 0CC |
|-----------------------------------|---------|---------|------------------|---|---|-----------------|----------------------------|---------------------------------|-------------------|
| Absolute multi turn encoder | CANopen | Version | Code : Binary | Number of turns 2 ¹² (4 096) | Resolution : 2 ¹³ (8 192) | Clamp flange | Shaft diameter: 10mm | Without mechanical option | Connection Cap |

Ordering code: MHM510-CANO-001 = MHM5 - C2 B1 B - 12 13 - C10 0 - 0CC

